
QUALITY FIREPLACES FOR LIFE.



SLAYTON 60, SLAYTON 42S & SLAYTON 36

DIRECT VENT LINEAR GAS FIREPLACES



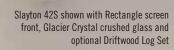


Slayton 36 shown with Rectangle screen front and Amber Crystals crushed glass

THE SLAYTON

Our contemporary series offers affordable elegance that combines innovation and design with function and efficiency. The **Slayton** linear fireplace offers a sleek modern design that will revolutionize your contemporary design ideas. A variety of fireplace sizes, media choices, and accent lighting will make the **Slayton** a stunning addition to your home.







FIREPLACE OPTIONS



19-13/16" / 21-3/8" /

19-13/16"

19-13/16" /

21-3/8" /

19-13/16"

Available finishes: Black, Rust, Titanium, Brushed Nickel Overlay and Antique Copper Overlay. (Rectangle and Convex screen fronts also available in Brushed Stainless) Sizes shown below: Slayton 60 / Slayton 42S / Slayton 36

19-13/16" /

21-3/8" /

19-13/16"

Refractory



Black enamel (curved)

Black Enamel Standard

Finish Options






Black

Brushed Stainless Not available in Beveled





Antique Copper Rectangle fronts only Brushed Nickel Rectangle fronts only





Rectangle screen front and Amber Crystal crushed glass

63-1/4" / 47-1/4" / 40-15/16"



Rectangle screen front with Brushed Nickel, Glacier Crystal crushed glass and optional Driftwood Log Set



Rectangle screen front with Antique Copper, H20 glass beads and optional Traditional Log Set

63-1/4" / 47-1/4" / 40-15/16"

Rectangle Brushed Stainless screen front, H20 glass beads and optional Traditional Log Set

63-1/4" / 47-1/4" / 40-15/16"

68-1/16" / 52-1/8" / 45-3/4"



24-11/16" / 26-1/4" / 24-3/8"

Beveled screen front with Amber Crystal crushed glass

5

OPTIONS, ACCESSORIES & CONTROL

Glass Media

Crushed Glass





Reflective Midnight Reflective Copper

Crystals



Amber

Seabreeze

Glacier



Black



KOMFORT KONTROL

The Komfort Kontrol remote gives you the ability to bring comfort and green technology all together into your home. With the Komfort Kontrol remote, all you have to do is decide a comfortable set point temperature on your remote and when the room temperature gets closer to the point you desire, the Komfort Kontrol remote will turn the flames down accordingly! And with our zone heating, you can save energy and enjoy time in the room you use the most by just turning down the central heat, setting your Komfort Kontrol remote, and enjoy your time around the fireplace with friends, family, or just a good book! That way you'll get to have heat where and when you need it while saving energy and money with just a click of the Komfort Kontrol remote!

Remote control features:



Optional Accent Media



Traditional Log Set



Driftwood Log Set









Driftwood/Rock

Burn Videos





Slayton 60

Slayton 42S



Slayton 36

SPECIFICATIONS

The Slayton 60, Slayton 42S and Slayton 36 models (Electronic Ignition) comes standard with a decorative black curved firebox lining, remote modulating valve system w/ flame, fan & Light adjustment. (remote control & light kit included)

Model	Slayton 60	Slayton 42S	Slayton 36
Height	31-1/16"	32-9/16"	28-13/16"
Width	66"	50"	43-5/8"
Back Width	66"	50"	43-5/8"
Depth	15-13/16"	15-13/16"	15-13/16"
Weight	300 lbs.	220 lbs.	200 lbs.
Viewing Area	14-1/4" x 58-3/8"	15-11/16" x 42-3/8"	14-1/16" x 36"
NG High / Low	55,000 / 17,500	42,000 / 21,000	33,000 / 17,000
LP High / Low	55,000 / 17,500	42,000 / 21,000	33,000 / 17,000
ENERGUIDE P.4 NG / LP	73.31% / 75.28%	72.21% / 75.53%	66.05% / 68.05%
Steady State NG / LP	68.6% / 70.5%	72.98% / 75.45%	71.21% / 73.05%
AFUE % NG / LP	66.44% / 68.27%	68.05% / 70.39%	65.74% / 66.84%
Valve System	IPI	IPI	IPI
Split Flow Burner	Standard	Standard	N/A
Standard Refractory	Enamel (curved)	Enamel (curved)	Enamel (curved)
Glass Media	Required	Required	Required
Accent Media	Optional	Optional	Optional
Ceramic Media	Standard	Standard	Standard
Fan Kit Availability	Optional	Optional	Optional
Finishing Trim Kit	Standard	Standard	Standard
Screen Front	Required	Required	Required

Clearances

Model	Slayton 60	Slayton 42S	Slayton 36
Top of unit face to framing	5-3/4"	10-11/16"	7-3/4"
From unit left & right side stand- offs & back	0"	0"	0"
Top of finishing edge to ceiling	31-3/16"	36"	36"
Side of finishing edge to adjacent sidewall	6"	6"	6"
Unit front to combustibles	36"	36"	36"
Mantel projection from fireplace finishing edge*	14-1/4" *9" deep projection	14-1/4" *9" deep projection	14-1/4" *1" deep projection

Refer to the installation manuals for complete installation & venting requirements. See additional mantel clearance configurations in the installation manual.

Features, Options & Specifications are subject to change.

Vent System & Requirements

This fireplace is manufactured to accept 5"x 8" rigid and flexible pipe.

- Simpson Dura-Vent™ DV-PRO pipe 5"x 8"
- Selkirk Metalbestos™ direct chimney system 5"x 8"
- Ameri-Vent/American Metal™ direct chimney system 5"x 8"
- Metal Fab™ 5"x 8"
- ICC™ 5"x 8"
- Kozy Heat™ flexible #800 series vent kits* 5"x 8"
- BDM™ direct vent chimney system 5"x 8"

IMPORTANT: The horizontal heat shield included with this fireplace must be installed when incorporating minimum horizontal venting.

Elbows: For each additional 90° elbow used after the first elbow, 3' must be subtracted from the maximum venting allowed. For each additional 45° elbow used after the first elbow, $1\frac{1}{2}$ must be subtracted from the maximum venting allowed.

Note: (2) 45° elbows = (1) 90° elbow.

Maximum number of elbows for ALL vent configurations = 5

<u>Horizontal Terminations:</u> Venting configurations vary between NG & LP Gas, please consult the installation manual for requirements.

Vertical Terminations: Minimum: 2' Maximum: 50'

<u>Horizontal/Vertical Combo:</u> Venting configurations vary between NG & LP Gas, please consult the installation manual for requirements.

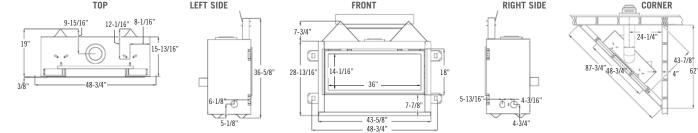
Each unit factory tested Certified to ANSI Z21.88 Vented Gas Heaters

SPECIFICATIONS

GAS LIN HOLE

5-1/4'

TOP TOP 9-15/16" 9-15/16" 9-15/16" 12-1/16" 9-15/16" 12-1/16" Slayton 60 Slayton 42S 15-13/16" 15-13/16" 001. s e 0 3/8" 71-1/16" 55-1/4 3/8" LEFT SIDE FRONT **RIGHT SIDE** LEFT SIDE FRONT **RIGHT SIDE** 5-3/4' 10-11/16" 5-3/4" 10-11/16' (P Ó - 58-3/8" 36-7/8" 31-1/16" 17-15/16" 14-1/4" 15-11/16' 19-7/16" 38-5/16" 32-9/16" 42-3/8' 9-11/16' \10-1/16 9-11/16" -1/4 र्भ्त 10-1/16" 8-1/8" 0. 0.0 5-1/4" 8-1/8" 5-1/4" ₽ 66" 50" -71-1/16" -55-1/4" 5-1/2" CORNER CORNER 32-1/8 26-3/8" 92-13/16"55-1/4" 46-3/8" 4" 65-5/8" 110-1/8 . 77-7/8" . //" 71-1/8" Slayton 36 LEFT SIDE TOP FRONT **RIGHT SIDE** CORNER



In order to continually provide the highest quality product available, features/options, specifications & dimensions are subject to change. Refer to the unit installation manual for complete installation instructions. Installation must conform with local building codes. In some regions it may be possible that this appliance qualifies for an energy rebate. See your local dealer for details regarding promotions and qualifications.

Manufactured by Hussong Mfg. Co., Inc. 204 Industrial Park Drive, Lakefield, MN 56150 Phone 1-800-253-4904 www.kozvheat.com





Product Line:

MADE IN THE U.S.A.

 \star

For complete information on the Kozy Heat product line, please contact us at:

FOR CALIFORNIA RESIDENTS ONLY

▲ California Proposition 65 Warning

WARNING: This product can expose you to chemicals including Carbon Monoxide, that is an externally vented by-product of fuel combustion, which is [are] known to the State of California to cause birth defects or other reproductive harm. For more information, visit www.P65Warnings.ca.gov.